International Outlook for Upstream Activities

Global trends in activities, players, theatres, contracts and relationships

Chris Moore
15th Parker C. Fielder Oil and Tax Conference
Houston
November 21, 2019

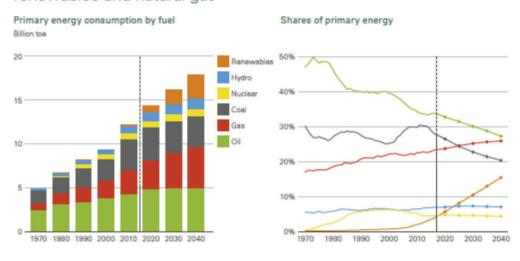
✓

Moyes & Co., Inc.

Global Energy Outlook - BP Energy Outlook 2019 Edition



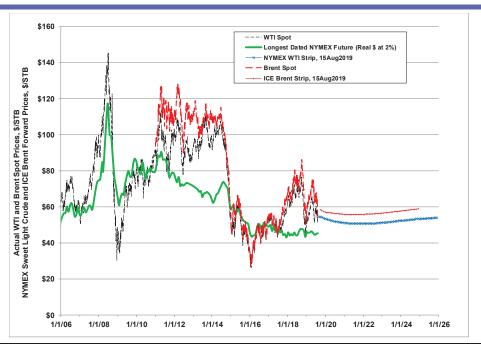
The transition to a lower-carbon fuel mix continues, led by renewables and natural gas



~

Moyes & Co., Inc.

Crude Oil Prices



~

Moyes & Co., Inc.

3

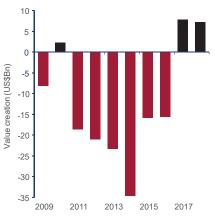
Exploration is now back in the black



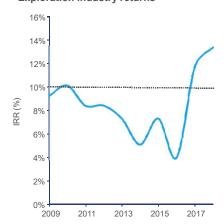


Reduced costs and quicker commercialisation of discoveries are now creating value

Exploration industry value creation



Exploration industry returns



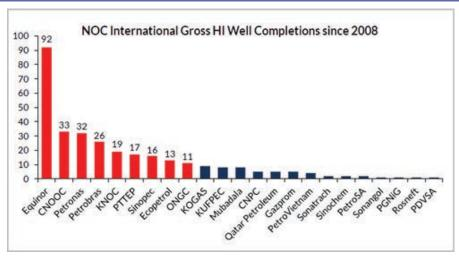
Source: Wood Mackenzie Exploration Service . Value creation and returns at US\$65/bbl Bre

✓

Moyes & Co., Inc.

Global Participation – NOC's Overseas Participation





The number of high impact wells (frontier play tests and/or prospect bigger than 100 MMbbl or 1 tcf) that each NOC had an equity stake in outside of its home country from 2008 to the end July 2019. The nine most active NOCs in the period are highlighted in red and were in 84% of the total 270 wells in which non-domestic NOCs participated. (Source: Westwood Analysis)

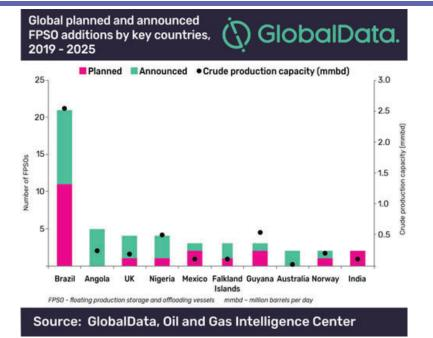
✓

Moyes & Co., Inc.

5

Global Hotspots - Additional FPSOs

Offshore



~

Moyes & Co., Inc.





Find the full text of this and thousands of other resources from leading experts in dozens of legal practice areas in the <u>UT Law CLE eLibrary (utcle.org/elibrary)</u>

Title search: International Outlook for Upstream Activities. Global trends in activities, players, theatres, contracts and relationships.

Also available as part of the eCourse <u>International Outlook for Upstream Activities</u>

First appeared as part of the conference materials for the 15th Biennial Parker C. Fielder Oil and Gas Tax Conference session "Opening Keynote Presentation
International Outlook for Upstream Activities"