

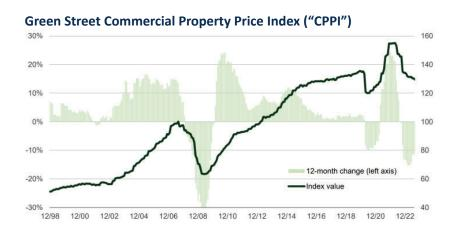
November 2023



November 2023



As of September 2023, Property Price Index Fell 16% Since It Last Peaked in March 2022



Change in CPPI Values by Property Type	Past 12 Months	Recent Peak (03'22)
Office	-27%	-31%
Apartment	-16%	-22%
Strip Retail	-8%	-15%
Mall	2%	-16%
Industrial	2%	-7%
Lodging	-4%	-5%
Green Street CPPI	-11%	-16%

Nationally, office properties have experienced the largest drop in values in the last 1.5 years, followed by apartments.

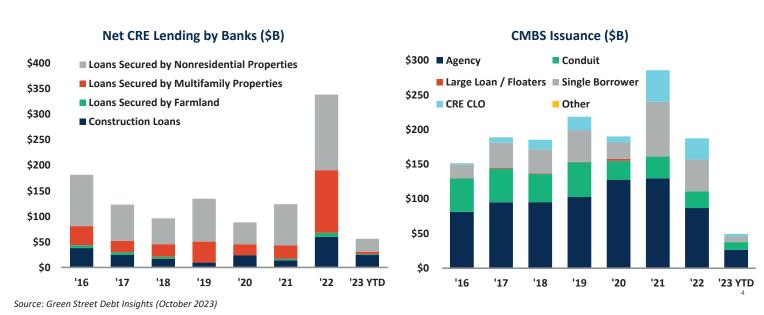
Source: Green Street Commercial Property Price Index. Tracks the pricing of institutional-quality commercial real estate, as of 9/30/2023.

3

RESTRUCTURING

CRE Debt Flows Plummeted in 2023

Borrowing and lending dropped sharply in 2023 following rising debt costs, declining asset values, and various sector specific challenges. The severely constrained lending conditions are likely to continue in the immediate future.

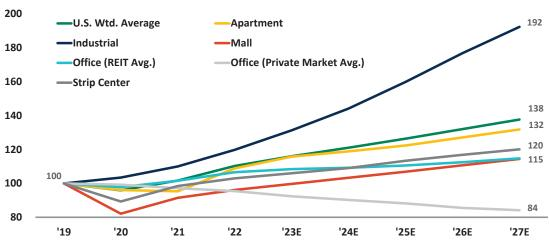




Office Private Market Sector NOI Declining

Office private market NOI has been declining and is expected to stay on this trajectory despite robust growth exhibited by other property types over the same period.

Net Operating Income Growth



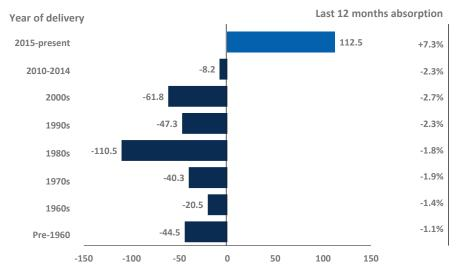
Source: Green Street Debt Insights (October 2023)

5



Competing for Tenants, Only Top-Tier Office Properties Are Seeing Positive Net Absorptions

Net Absorption Since COVID-19 Onset (mln sf)



Source: JLL Research; data as of Q2'23

6





Find the full text of this and thousands of other resources from leading experts in dozens of legal practice areas in the <u>UT Law CLE eLibrary (utcle.org/elibrary)</u>

Title search: Leasing and Real Estate Issues - Are We Prepared for the Office Apocalypse?

Also available as part of the eCourse <u>Leasing and Real Estate Issues: Are We Prepared for the Office Apocalypse?</u>

First appeared as part of the conference materials for the 42^{nd} Annual Jay L. Westbrook Bankruptcy Conference session "Leasing and Real Estate Issues - Are We Prepared for the Office Apocalypse?"