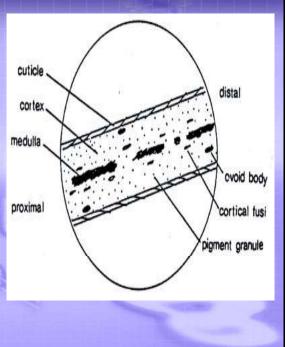




## Hair Morphology

- The most basic components of hair are keratin, a very strong protein that is resistant to decomposition, and melanin, a pigment.
- The keratins form groups that interact and interconnect to form very stable fibrils. It is this property of hair that makes it such a prime example of physical evidence.



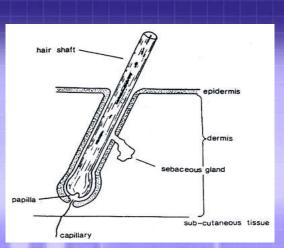
3

## Hair Morphology

• Hairs are dead, cornified cells. The portion existing above the epidermis is called the shaft; below the epidermis, the root is embedded in the hair follicle.

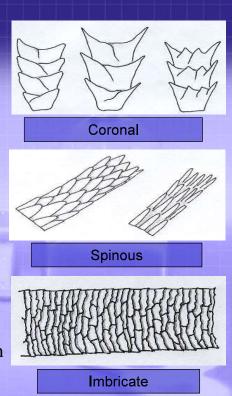
• The hair shaft is composed of three layers:

- Outer cuticle
- Cortex
- Central medulla

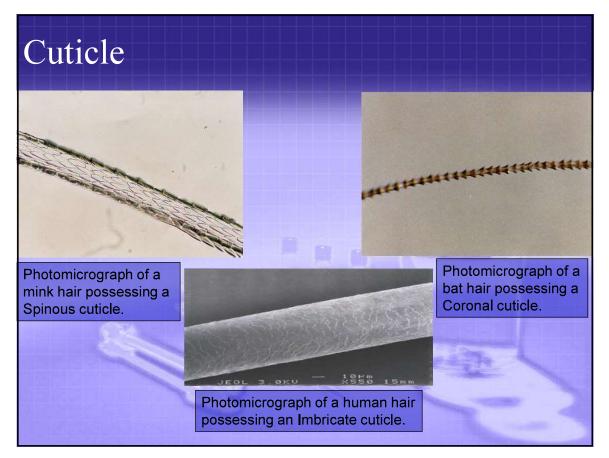


## Cuticle

- The cuticle of a hair is the thin, translucent layer surrounding the shaft. It consists of scales of hardened, keratinized tissue that vary from species to species, and includes such patterns as:
  - Coronal, or "crown like." Rare in humans; typical of rodents. Found in hairs of very fine diameter.
  - Spinous, or "petal like." Never found in humans. Common in cats, seals, and minks.
  - Imbricate, or "flattened." Common in humans.



5



Find the full text of this and thousands of other resources from leading experts in dozens of legal practice areas in the <u>UT Law CLE eLibrary (utcle.org/elibrary)</u>

## Title search: Evaluating Scientific Evidence for Hair and Drug Testing

Also available as part of the eCourse <u>eSupplement to the 2021 Robert O. Dawson Conference on Criminal Appeals</u>

First appeared as part of the conference materials for the 2020 Evaluating Scientific Evidence for Hair and Drug Testing session "Evaluating Scientific Evidence for Hair and Drug Testing"